TRENDS DRIVING EUROPE'S CLOUD MARKET

a PAC Webinar

September 12, 2024



Your Hosts for today



Hugo Pialat

Marketing & Sales



Eric Beaudet
Senior Analyst



AGENDA

1. Understanding the critical trends driving the cloud services market in Europe

2. Market dynamics and supplier's success across different European geographies

3. Strategies to differentiate in a crowded market: key takeaways from our PAC RADARs

4. Q&A





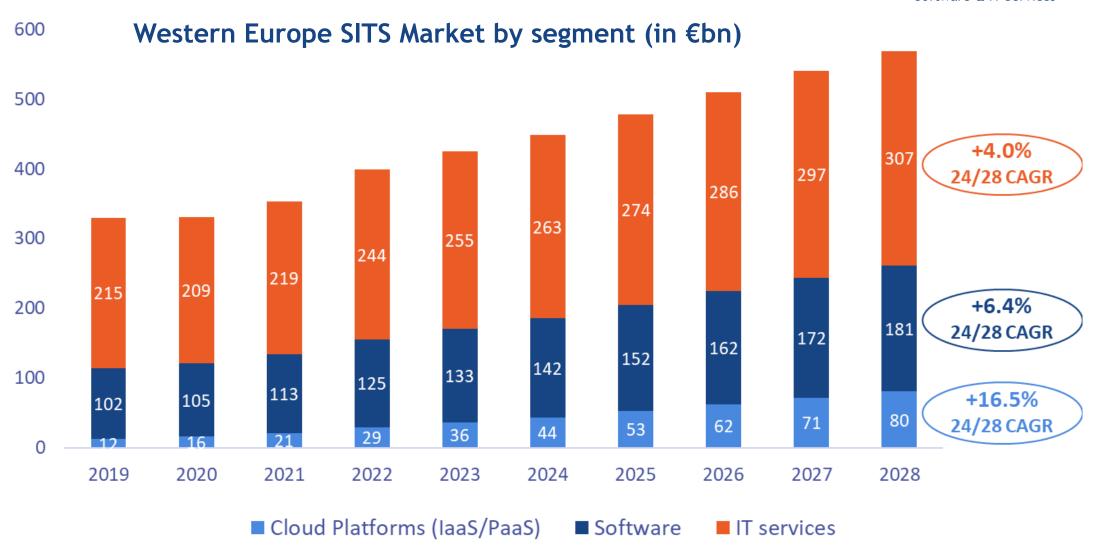
1

Understanding the critical trends driving the cloud services market in Europe

A dynamic SITS* market in uncertain economic times



*Software & IT Services



5 key trends driving the market



05 Move to multi / hybrid cloud

Sustainability 04

Generative Al 03



01) Data

02 Cybersecurity

Cloud remains the key growth driver on all segments

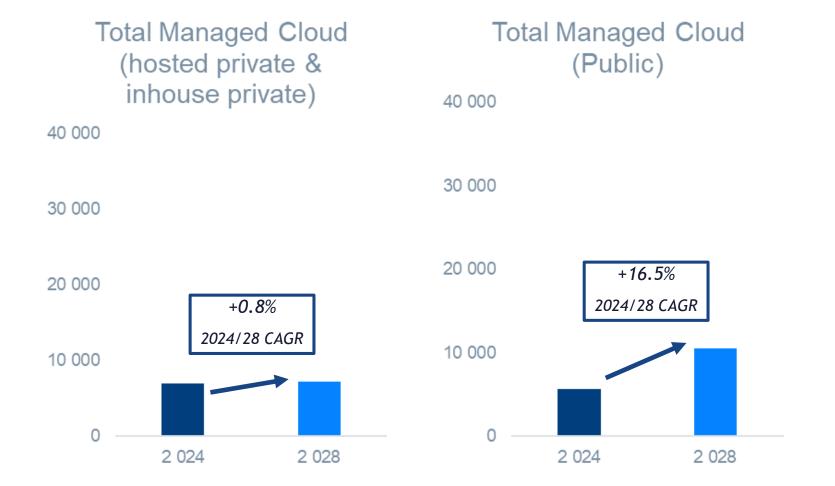


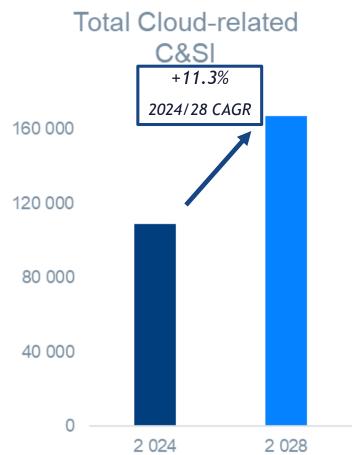
SITS Services market in Western Europe (in €bn)



Cloud: not all cloud services segments are made equal...







Cloud Services: Main drivers





Cloud Services: Main obstacles





IT and Cloud will play a crucial role in lowering enterprise's carbon footprint

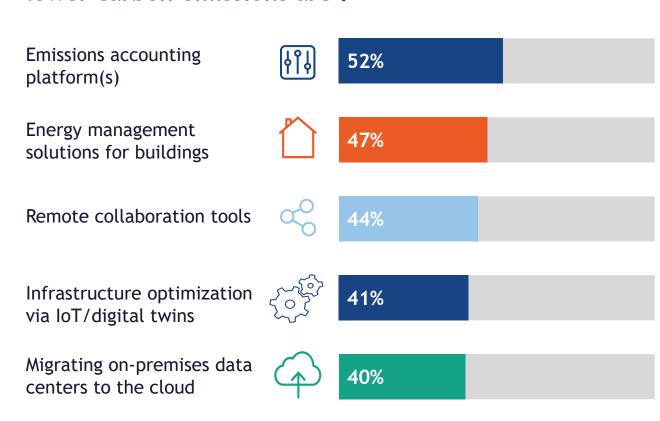


88%

of European companies expect their IT function to play an important role in reducing carbon emissions.

60%

of companies do all or part of their CSR (corporate social responsibility) reporting manually The main technologies currently being implemented to lower carbon emissions are:



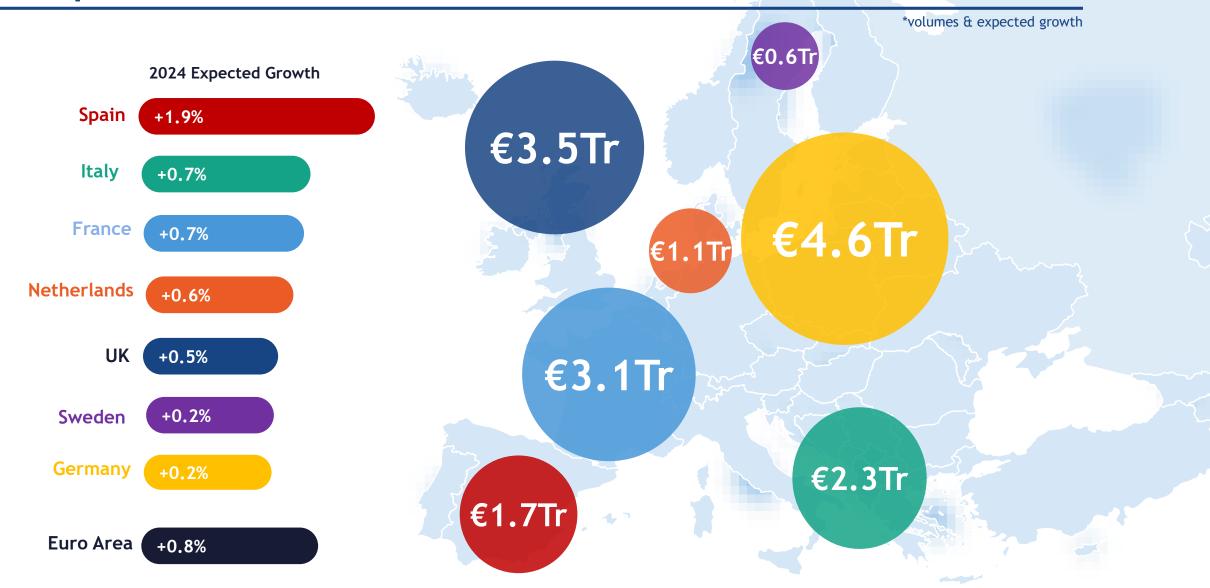
PAC CxO Survey, in % (n=2,638)

2

Market dynamics and supplier's success across different geographies

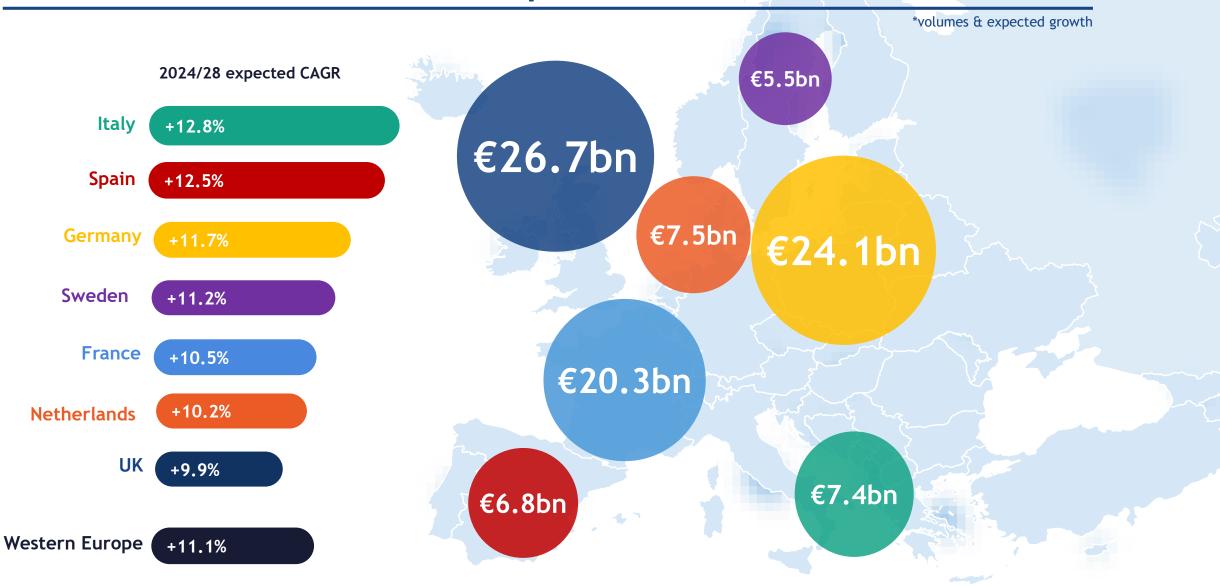
Europe: GDP in billion of Euros





Cloud services market in Europe - 2024*



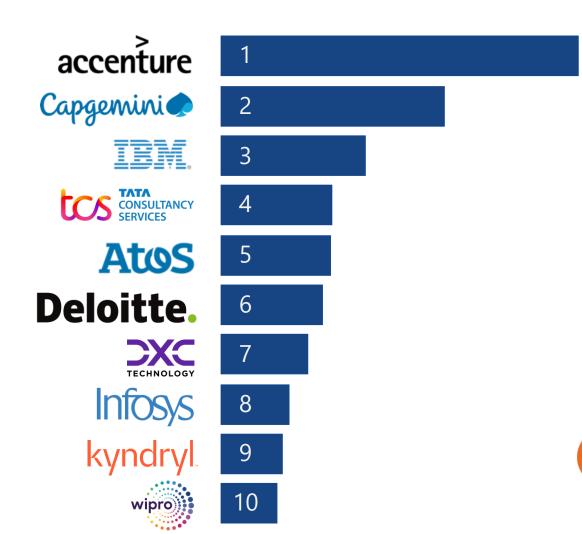


EMEA - Leading Cloud Services* Providers



*comprising Consulting & Systems Integration & Managed Cloud





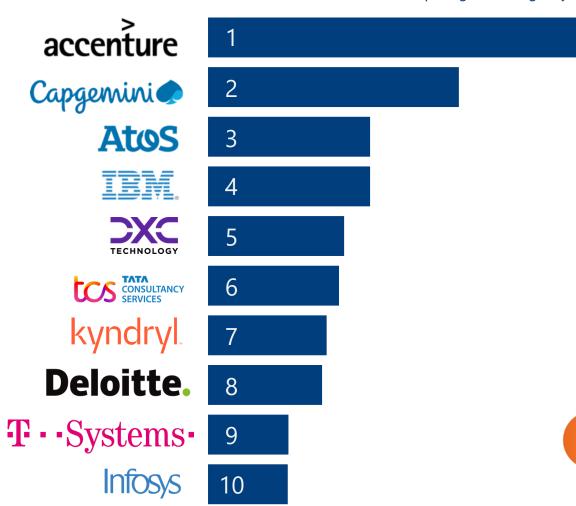
Sitsi Vendor Rankings

EMEA - Leading Cloud Services* & Hosted Private Cloud Providers



*comprising Consulting & Systems Integration & Managed Cloud



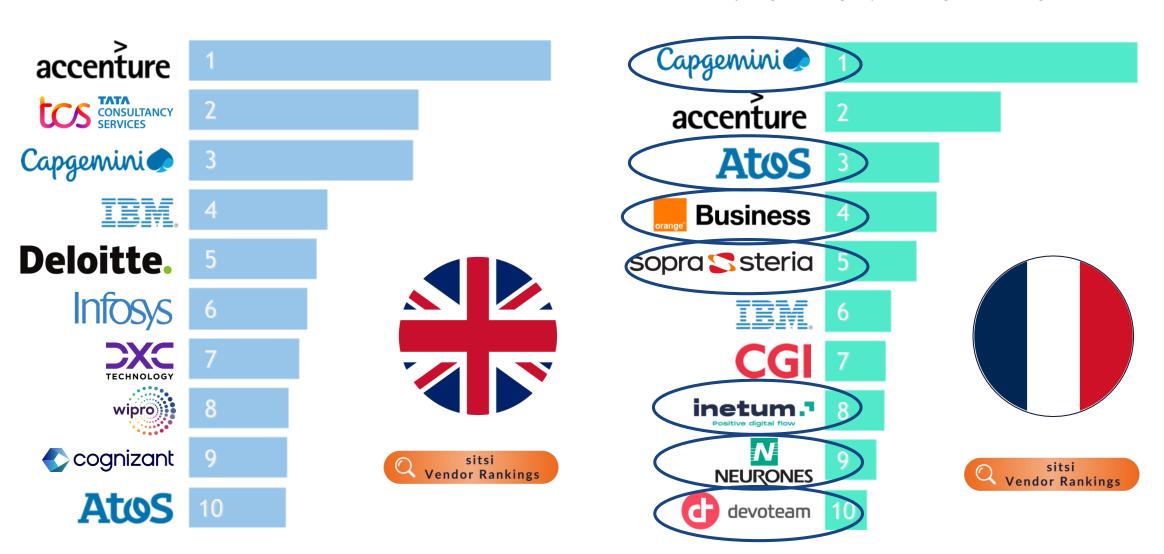




Leading Cloud Services* Providers - UK & France



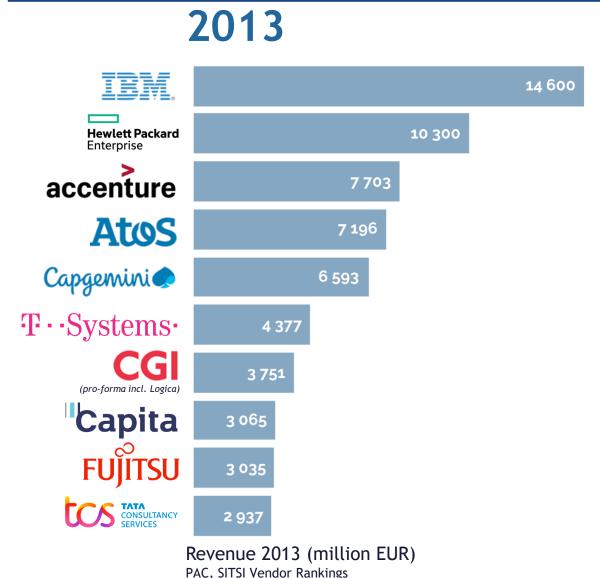
*comprising Consulting & Systems Integration & Managed Cloud

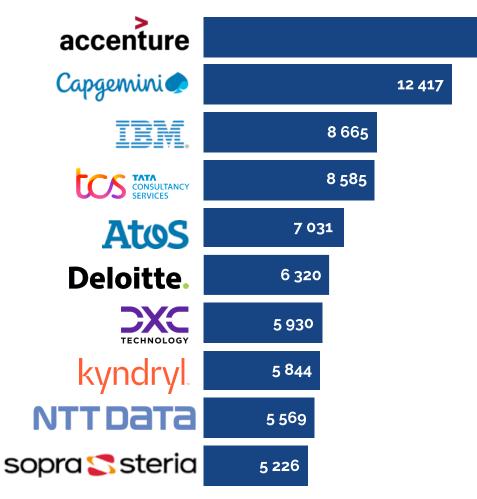


EMEA - Leading IT Services Providers 2013 vs 2023



18 710





2023

Revenue 2023 (million EUR)
PAC, SITSI Vendor Rankings

What are the key success factors for IT Service providers



1

Talents and Training

 High attrition rates & salary inflation on certain competencies in high demand (AI, data, DevOps, security

2

C&SI capabilities

 Most dynamic service segment. Transformation is key to bring value out of the cloud migrations (end of lift & shift)

3

Sectorial skills & competencies

 Business competencies & verticalized solutions are key to enable truly added value from the cloud

4

Strong partnerships with hyperscalers

Dedicated business unit, joint marketing, intellectual property are all points of differentiation

3

Strategies to differentiate in a crowded market:
Key takeaways from our PAC RADARs

What is the PAC RADAR?



In-deph analysis of service providers on a given technology (AI, AWS, Azure, GCP, SAP, ServiceNow, Sustainability....)

Provider analysis and classification

Market analysis

Recommendations

1

Questionnaire

1

Provider briefing

50+

Criteria
(Sales, workforce,
certifications,
issues, etc.)

25

Maximum no. of players considered



Best in Class



Leading Edge



Emerging Capability

A series of 3 PAC RADARs around hyperscalers' capabilities across 3 geographies (Europe, France & Germany)





Q4 2024

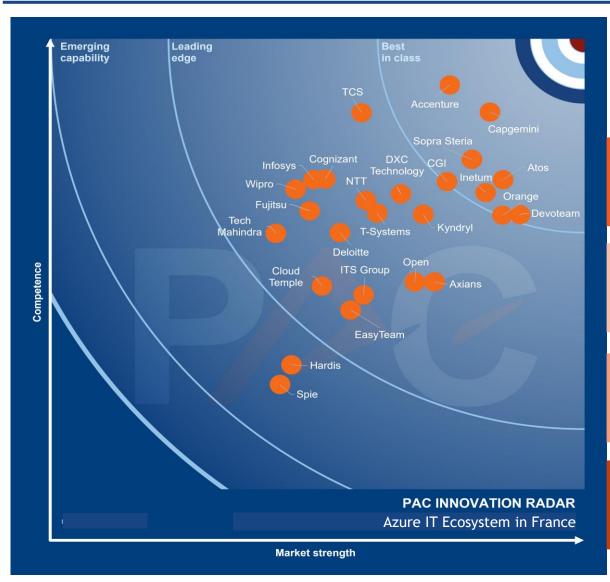
GCP Services PAC RADAR - Over 50 evaluation criteria



COMPETENCE	MARKET STRENGHT
 Strategy Dedicated business unit Financial investments (Capex, M&A) Level of investments (tools & solutions) Level of industrialization and automatization Level of cooperation with the hyperscaler (products, co-engagement, co-development) 	 Revenues & Installed base Total cloud revenues in the studied market GCP revenues in the studied market Cloud as % of total revenues Focus on studied hyperscaler vs others (revenues and # certifications)
 Competences & Qualification # of certified employees in the studied market # of certified employees dedicated to the studied market Number of certifications & specialization Investments in people / training IP End-to-end capabilities (C&SI, managed services) 	 Clients and go-to-market Proximity with the hyperscaler (common go-to-market strategy, budgets) End-to-end competencies in the studied market Installed base & client notoriety in the studied market Vertical offerings

PAC RADAR Example: Microsoft Azure in France





More than a graph!

30+ page report with In-depth provider analysis and classification

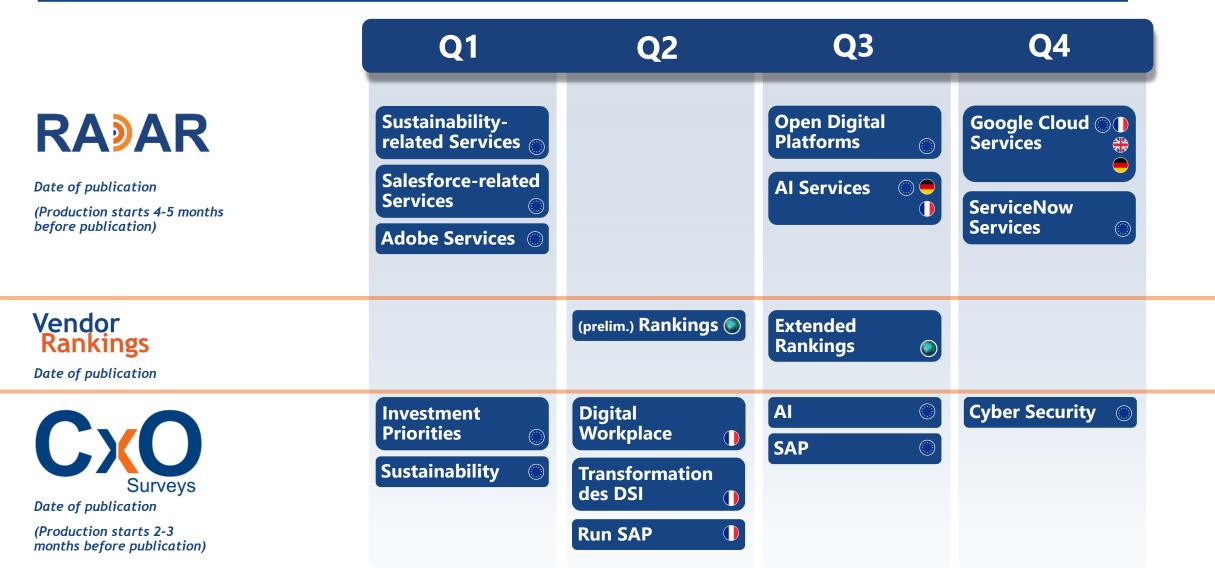
Lists of underperforming & overperforming criteria

Market analysis

Recommendations

PAC: Research Agenda 2024





QAA

Q pacanalyst.com



sitsi.pacanalyst.com



THANK YOU FOR ATTENDING OUR WEBINAR TODAY!



Eric Beaudet
Senior Analyst
e.beaudet@pacanalyst.com

